



Low Noise Amplifier 1.575 GHz

AM50-0002

V

Features

Low Noise Figure: 1.15 dB

High Gain: 27 dB

• Low Power Consumption: 5V, 20 mA

High Dynamic RangeSOIC-8 Package

Description

M/A-COM's AM50-0002 is a high performance GaAs MMIC low noise amplifier in a SOIC 8-lead surface mount plastic package. The AM50-0002 employs a monolithic 3-stage self-bias design and a simple external matching network to obtain minimum noise figure.

The AM50-0002 is ideally suited for use where low noise figure, high gain, high dynamic range and low power consumption are required. Typical applications include receiver front ends in the Global Positioning System (GPS) market, as well as standard gain blocks, buffer amps, driver amps, and IF amps in both fixed and portable systems.

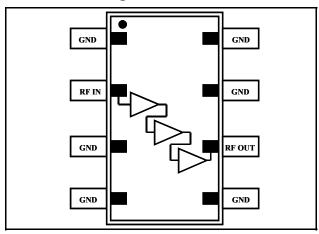
M/A-COM'S AM50-0002 is fabricated using a mature 0.5-micron gate length GaAs process. The process features full passivation for increased performance reliability.

Ordering Information

Part Number	Package
AM50-0002	Bulk Packaging
AM50-0002TR-3000	3000 piece reel
AM50-0002SMB	Sample Test Board (Includes 5 Samples)

Note: Reference Application Note M513 for reel size information

Functional Diagram



Pin Configuration 1,2,3

Pin No.	Pin Name	Description	
1	GND	Ground	
2	RF IN	RF Input	
3	GND	Ground	
4	GND	Ground	
5	GND	Ground	
6	RF OUT	RF Output, V _{DD}	
7	GND	Ground	
8	GND	Ground	

- 1. Pins 1, 3, 4, 5, 7, and 8 must be RF and DC grounded (see Recommended PCB Configuration).
- Pin 2 is the RF input and must be connected to the simple matching network shown in the Application Schematic.
- 3. Pin 6 is the RF output. V_{DD} is also applied on Pin 6.

Absolute Maximum Ratings^{4,5}

Parameter	Absolute Maximum
V_{DD}	+10 VDC
Input Power	17 dBm
Channel Temperature ⁶	+150 °C
Operating Temperature	-40 °C to +85 °C
Storage Temperature	-65 °C to +150 °C

- 4. Exceeding any one or combination of these limits may cause permanent damage to this device.
- M/A-COM does not recommend sustained operation near these survivability limits.
- 6. Typical thermal resistance (θjc) = +165 °C/W

M/A-COM Inc. and its affiliates reserve the right to make changes to the product(s) or information contained herein without notice. M/A-COM makes no warranty, representation or guarantee regarding the suitability of its products for any particular purpose, nor does M/A-COM assume any liability whatsoever arising out of the use or application of any product(s) or information.

North America Tel: 800.366.2266 / Fax: 978.366.2266

[•] Europe Tel: 44.1908.574.200 / Fax: 44.1908.574.300

[•] Asia/Pacific Tel: 81.44.844.8296 / Fax: 81.44.844.8298





Low Noise Amplifier 1.575 GHz

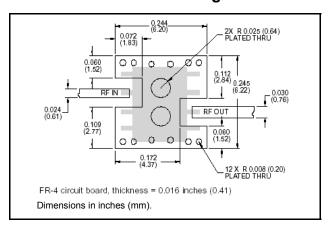
AM50-0002

VS

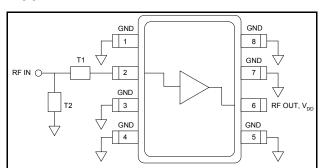
Electrical Specifications: $T_A = +25^{\circ}C$, $V_{DD} = +5$ V, $Z_0 = 50$ Ω

Parameter	Test Conditions	Units	Min.	Тур.	Max.
Gain	$F = 1.575 \text{ GHz}, P_{IN} = -35 \text{ dBm}$	dB	25	27	29
Noise Figure	F = 1.575 GHz, P _{IN} = -35 dBm	dB	-	1.15	1.4
Input VSWR	F = 1.575 GHz, P _{IN} = -35 dBm	Ratio	-	2.0:1	-
Output VSWR	F = 1.575 GHz, P _{IN} = -35 dBm	Ratio	-	1.5:1	-
Output P1dB	F = 1.575 GHz	dBm	-	1	-
Input IP ₃	F = 1.575 GHz, P _{IN} = -35 dBm	dBm	-	-14	-
Reverse Isolation	F = 1.575 GHz, P _{IN} = -35 dBm	dB	-	48	-
Bias Current	_	mA	15	20	25

Recommended PCB Configuration

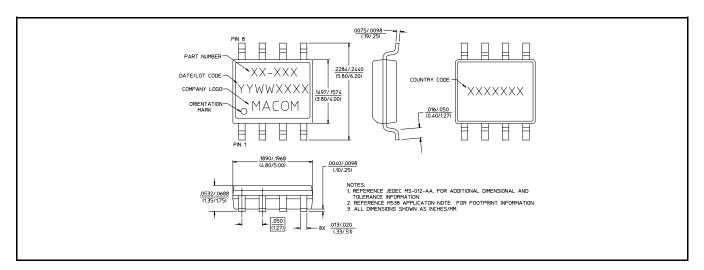


Application Schematic



	Frequency = 1.575 GHz		
	Impedance	Electrical Length	
T1	57.2 Ω	36.0°	
T2	82.7 Ω	16.2°	

SOIC-8



- North America Tel: 800.366.2266 / Fax: 978.366.2266
- Europe Tel: 44.1908.574.200 / Fax: 44.1908.574.300
- Asia/Pacific Tel: 81.44.844.8296 / Fax: 81.44.844.8298

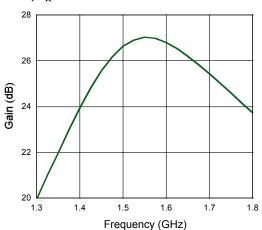


Low Noise Amplifier 1.575 GHz

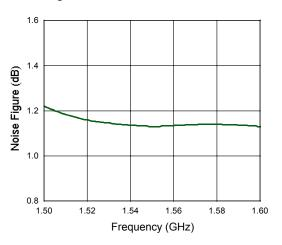
AM50-0002

Typical Performance

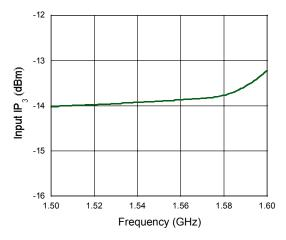
Gain, $T_A = +25$ °C



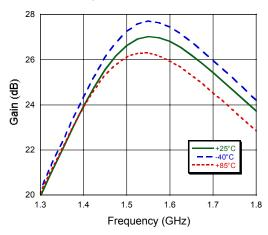
Noise Figure, $T_A = +25$ °C



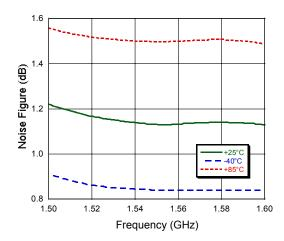
Input IP₃, $T_A = +25$ °C



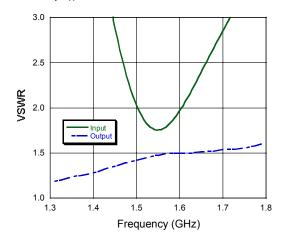
Gain over Temperature



Noise Figure over Temperature



VSWR, $T_A = +25$ °C



- North America Tel: 800.366.2266 / Fax: 978.366.2266
- **Europe** Tel: 44.1908.574.200 / Fax: 44.1908.574.300
- Asia/Pacific Tel: 81.44.844.8296 / Fax: 81.44.844.8298